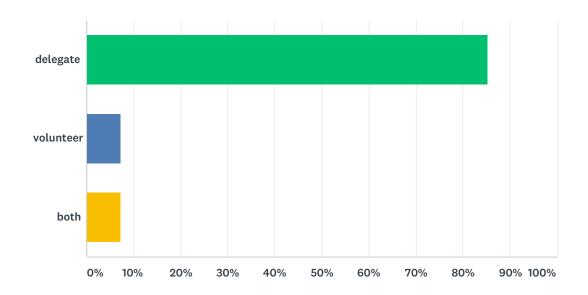


Post Symposium Survey

#### The following is a summary of the survey:

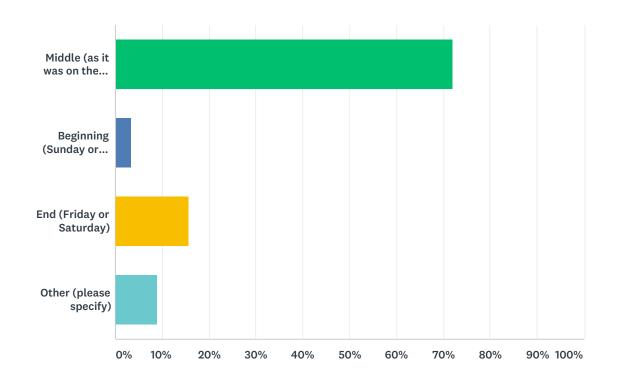
- Conducted between September 11th to the 15th
- Total of 178 responses, and approximately 350 invitations sent to all delegates
- 50% participation rate
- Total of 9 questions asked

#### Q1 I attended CIPA as a:



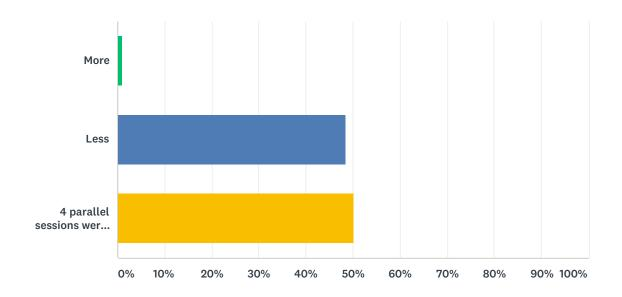
ANSWER CHOICES	RESPONSES	
delegate	85.28%	139
volunteer	7.36%	12
both	7.36%	12
TOTAL		163

## Q2 Did you like having the technical excursion scheduled mid-week on the Wednesday, or would you have preferred to have it at the beginning or end of the symposium?



ANSWER CHOICES	RESPONSES	
Middle (as it was on the Wednesday)	71.91%	128
Beginning (Sunday or Monday)	3.37%	6
End (Friday or Saturday)	15.73%	28
Other (please specify)	8.99%	16
TOTAL		178

#### Q3 Would you have preferred more or fewer parallel sessions?



ANSWER CHOICES	RESPONSES	
More	1.13%	2
Less	48.59%	86
4 parallel sessions were adequate	50.28%	89
TOTAL		177

Q4 Do you have any suggestions for themes or topics for future parallel sessions and plenaries?

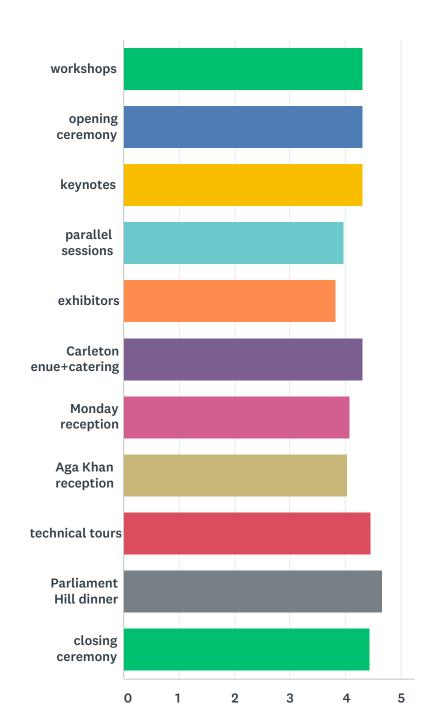
The following is a summary of some key words provided to the question. Individual answers can be found in the PDF or Excel file

# HBIM Inventories Presentations Structural BIM Specific Conservation Landscape Documentation Focus Sessions Sustainability Heritage Order Recording Research Point Cloud Integration Projects Virtual Themes

## Q4 Do you have any suggestions for themes or topics for future parallel sessions and plenaries?

Sessions	14.15%	15
Documentation	12.26%	13
Heritage	12.26%	13
Conservation	7.55%	8
Recording	4.72%	5
BIM	4.72%	5
Point Cloud	3.77%	4
Presentations	3.77%	4
Projects	3.77%	4
НВІМ	3.77%	4

#### Q5 Symposium events (from 0-poor to 5-Excellent)



#### Q5 Symposium events (from 0-poor to 5-Excellent)

	POOR	BELOW AVERAGE	AVERAGE	ABOVE AVERAGE	EXCELLENT	N/A	TOTAL	WEIGHTED AVERAGE
workshops	0.00%	0.60%	8.43%	16.27%	25.30%	49.40%		
	0	1	14	27	42	82	166	4.31
opening ceremony	0.00%	1.18%	11.76%	31.18%	41.76%	14.12%		
	0	2	20	53	71	24	170	4.32
keynotes	0.00%	1.18%	12.94%	37.06%	44.12%	4.71%		
	0	2	22	63	75	8	170	4.30
parallel sessions	0.58%	1.17%	22.81%	43.86%	25.15%	6.43%		
	1	2	39	75	43	11	171	3.98
exhibitors	1.17%	5.85%	25.15%	35.67%	23.98%	8.19%		
	2	10	43	61	41	14	171	3.82
Carleton venue+catering	0.56%	1.13%	14.12%	33.90%	47.46%	2.82%		
	1	2	25	60	84	5	177	4.30
Monday reception	0.00%	2.91%	16.28%	31.98%	27.33%	21.51%		
	0	5	28	55	47	37	172	4.07
Aga Khan reception	1.14%	4.00%	13.14%	28.00%	27.43%	26.29%		
	2	7	23	49	48	46	175	4.04
technical tours	0.58%	1.17%	5.26%	18.71%	38.01%	36.26%		
	1	2	9	32	65	62	171	4.45
Parliament Hill dinner	0.00%	0.58%	4.62%	15.61%	58.38%	20.81%		
	0	1	8	27	101	36	173	4.66
closing ceremony	0.00%	0.58%	7.60%	19.30%	37.43%	35.09%		
	0	1	13	33	64	60	171	4.44

### Q6 What was your favorite part of the week that should be kept or considered for future CIPA symposia?

(136 responses including no and N/A)

The following is a summary of some key words provided to the question. Individual answers can be found in the PDF or Excel file

Presentations Speakers Heritage Panel Networking Meeting
Break Coffee Workshop Lunch Dinner
Future CIPA Keynotes Conversations
Technical Tours Tours in Mid-week
Sessions Ceremony Event Exhibitors
Conference Excursion Delegates Papers
Symposium Organization

## Q6 What was your favorite part of the week that should be kept or considered for future CIPA symposia?

(136 responses including no and N/A)

Technical Tours	16.18%	22
Keynotes	13.97%	19
Sessions	11.76%	16
Dinner	11.03%	15
Event	10.29%	14
Workshop	7.35%	10
Conference	5.88%	8
Break	4.41%	6
Delegates	3.68%	5
Networking	2.94%	4

#### Q7 Would you recommend a workshop for future symposia, other than the ones that were offered?

(103 responses including no and N/A)

The following is a summary of some key words provided to the question. Individual answers can be found in the PDF or Excel file

## Think Planning Digital Documentation Tools Photogrammetry Reality Workshop Conservation Cultural Heritage Technical Attend BIM

### Q7 Would you recommend a workshop for future symposia, other than the ones that were offered?

(103 responses including no and N/A)

Workshop	11.65%	12
Photogrammetry	4.85%	5
Cultural Heritage	2.91%	3
Digital Documentation	2.91%	3
Attend	2.91%	3
Think	2.91%	3
BIM	1.94%	2
Reality	1.94%	2
Tools	1.94%	2
Conservation	1.94%	2

#### Q8 Was there any part of the symposium that we could do without? (107 responses including no and N/A)

The following is a summary of some key words provided to the question. Individual answers can be found in the PDF or Excel file

# Nope Nice Dinner Conference Keynote Technical Evening Monday Reception Aga Khan Reception Key Notes Sessions Delegates Think Tour Speeches Lectures Discussion Full Day

#### Q8 Was there any part of the symposium that we could do without? (107 responses including no and N/A)

Sessions	11.21%	12
Aga Khan Reception	8.41%	9
Think	6.54%	7
Evening	4.67%	5
Speeches	4.67%	5
Keynote	4.67%	5
Discussion	4.67%	5
Dinner	3.74%	4
Full Day	2.80%	3
Nope	2.80%	3

#### Q9 Any other comments or ideas that would help future CIPA symposia: (111 responses including no and N/A)

The following is a summary of some key words provided to the question. Individual answers can be found in the PDF or Excel file

Heritage Student Great Job Formal Future Good Work Technical Registration Organized Venue Conference Workshops Sessions Food Presentation Local Event Breaks CIPA Special Schedule Aga Khan Reception Good Job Interactive Think

#### Q9 Any other comments or ideas that would help future CIPA symposia: (111 responses including no and N/A)

Sessions	16.22%	18
Conference	12.61%	14
Presentation	9.91%	11
Organized	9.01%	10
Event	7.21%	8
Technical	7.21%	8
CIPA	5.41%	6
Future	5.41%	6
Schedule	4.50%	5
Great Job	3.60%	4